



io, io, FIRE MAGIC® BRINGS OUT THE BEST IN YOUR GRILLING Family owned and crafted in America, Fire Magic® is the name trusted by true grilling enthusiasts for over 80 years. With an extensive product line, versatile cooking options, enhanced durability and superior design innovations, Fire Magic® is the finest performing grill on the market and a shining centerpiece for a lifetime of special moments shared with family and friends.




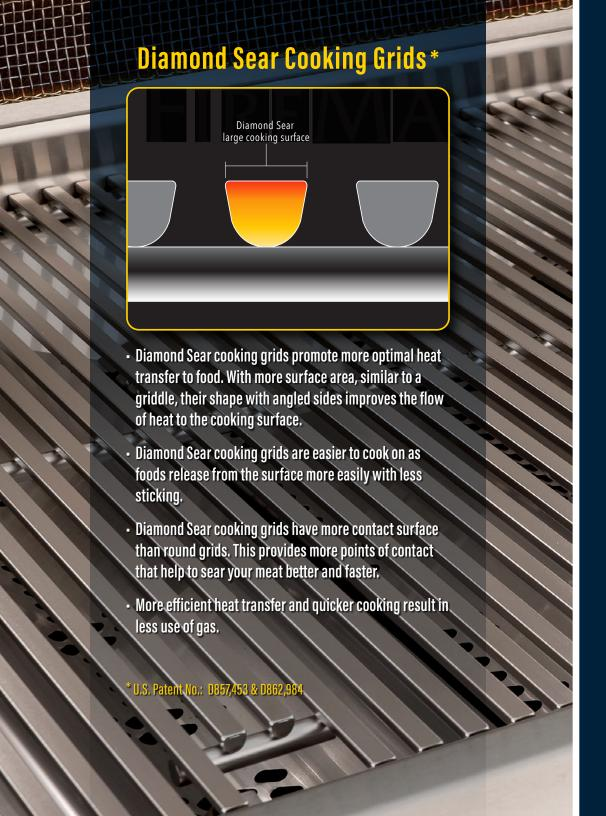
BUILT WITH PASSION. OWNED WITH PRIDE.

Fire Magic® grills are made by people who demand the best, for people who demand the best. Every Fire Magic® grill is manufactured in our U.S. production facility and held to the strictest quality standards and the highest performance metrics. Using state-of-the-art technology, guided by the watchful eye and careful hand of master craftsmen, and backed by the industry's best warranty, our grills are an investment to be enjoyed for years to come.

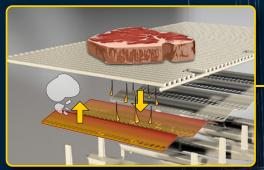
BEAUTIFULLY DESIGNED. BULLET PROOF TOUGH.

Constructed entirely of the finest quality, heavy-gauge 304 stainless steel with unsurpassed attention to the most precise detail in design and construction, Fire Magic® grills are the most elegant and durable barbecue grills available. They are engineered to perform at the highest temperature for the longest time of any outdoor barbecue grill. Our exclusive advanced heat distribution system, searing options, smoking capability, rotisserie, and charcoal grilling features allow you to grill any meal imaginable with ease and exceptional results. Fire Magic will keep you grilling and the neighbors talking for years to come.





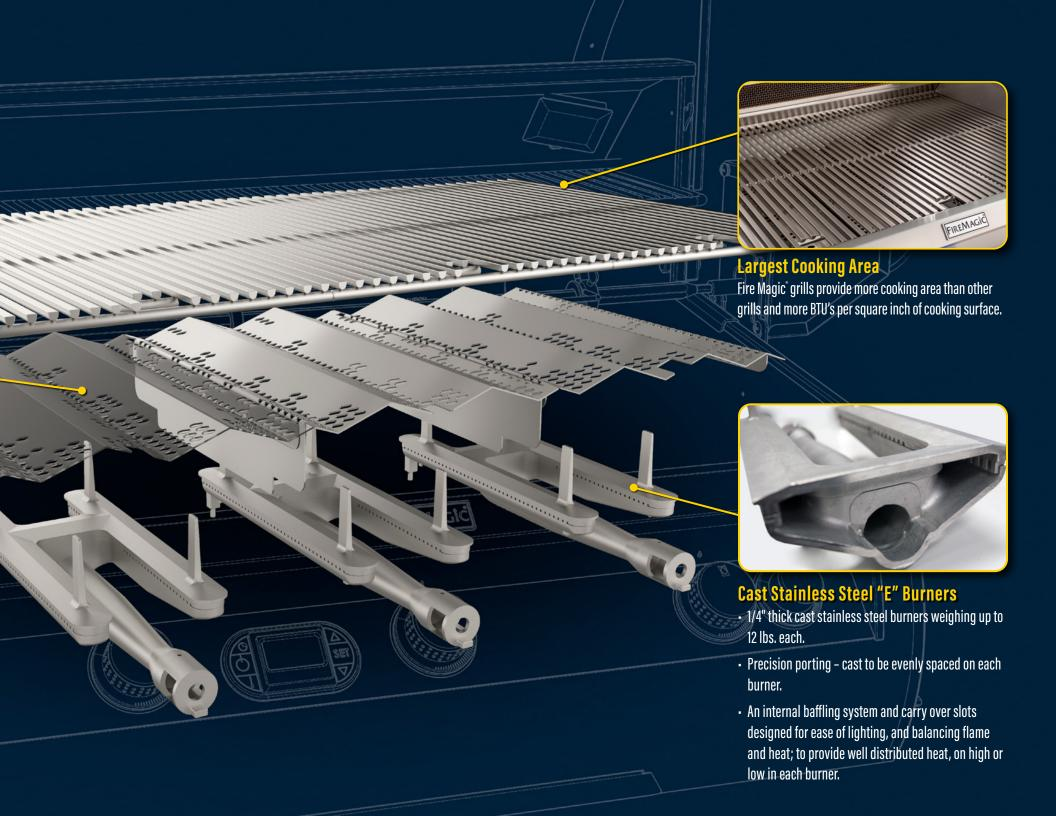
Advanced Heat Distribution System






Flavor Grids

- Heavy gauge stainless steel flavor grids minimize flare ups, provide quick and even heat distribution, and flavor food by vaporizing juices.
- Designed to provide distributed heat to the cooking grids; they don't retain or block heat from rising.
- · Easy to clean and maintain.
- Simple to remove when rotisserie cooking (for largest rotisserie area).







ECHELON DIAMOND SERIES

FEATURE HIGHLIGHTS



Angled Interior Halogen Lights





High Efficiency, Quantum Backburner with Rotisserie Kit





Hot Surface Ignition



Diamond Sear Cooking Grids


Zone Flavor Grids



Contoured Face w/ Back-Lit Knobs



Charcoal / Smoker Basket



Cast Stainless Steel Burners



Digital Thermometer



Large Drip Tray w/ Aluminum Liner



Meat Probe with Storage Box


Echelon Diamond Series | Feature Highlights



Diamond Sear Cooking Grills*

All 304 stainless steel cooking grids provide more optimal cooking surface for even heat and great searing.

*U.S. Patent No.: D857,453 & D862,984



Cast Stainless Steel Burners

1/4" thick cast stainless steel "E" burners for consistent, even heat and a lifetime of durability.



Zone Flavor Grids

16-gauge stainless steel flavor grids are engineered for durability, even heat distribution, and reduced flare-ups.



Digital Thermometer

Illuminated chromed digital thermometer with meat probe, timer, and alarm settings for precise grilling.

Echelon grills are also available with **Analog Thermometer** on the hood (measures up to 1000°).



Angled Interior Halogen Lights

12 Volt angled halogen lights make evening grilling a breeze.



Hot Surface Ignition

Hot surface electronic ignition provides reliable lighting for every meal. Requires 120 Volt AC power supply.

Echelon Diamond Series | Feature Highlights



Contoured Face w/ Back-lit Knobs

Smooth, seamless lines with polished highlights that feature back-lit knobs (at 41°) with comfort touch grips and flame icons for convenience.



Adjustable, Dual Position Warming Rack

Dual position stainless steel warming rack for easier use and storage.



Charcoal / Smoker Basket

Included with all Echelon Diamond Grills. Great tool for charcoal grilling and smoking.



Large Drip Tray

Large capacity drip tray with ball bearing glides for smooth open and close.



Quantum Backburner w/ Rotisserie Kit

Recessed Quantum Backburner made of stainless steel foam; it uses less BTU's to generate even, efficient high heat for rotisserie cooking. Includes complete rotisserie kit with super heavy duty motor, stainless steel spit rod, counter-balance, meat prongs, and polished stainless steel cover.



Meat Probe With Storage Box

Meat probe included with all Echelon digital grills and features a braided stainless steel sleeve and decorative wood box.

Echelon Diamond Series | E1060i Built-In Grill





E1060i-8E1N*-W (optional Magic View Window shown)

KEY FEATURES

- · Heavy duty, patented Diamond Sear cooking grids
- Cast stainless steel "E" burners
- Heavy gauge stainless steel dual position, adjustable warming rack
- Heavy gauge all stainless steel Zone Flavor Grids
- Push-to-Light Hot Surface Electric Ignition system w/ flash tubes
- Angled halogen 12 Volt internal oven lamps
- Contoured control panel w/ bright polished trim & polished, back-lit knobs
- Digital chrome meat & grill thermometer in control panel or angled analog thermometer in lid measuring up to 1000° F
- · Seamless double wall 90° hood with feather-lite easy Lift Lid
- · Recessed high efficiency stainless steel foam rotisserie Quantum Backburner

KEY FEATURES (continued)

- Charcoal/Smoker Basket included with all Echelon grills
- · Optional infrared sear burner
- Optional Magic View Window in lid
- Custom personalized name plate

SPECIFICATIONS

- Primary cooking surface: 48" x 22" (1,056 sq. in.)
- Warming rack surface: 48" x 8" (344 sq. in.)
- Main burners: 112,000 BTU's
- Backburners: 22,000 BTU's (11,000 x 2)
- Cut-out dimensions: 50"w x 23½"d x 11½"h



E1060i-8E1N w/ Digital Thermometer



E1060i-8E1N-W w/ Digital Thermometer & Magic View Window



w/ Analog Thermometer



W/ Analog Thermometer & Magic View Window

*All models available in natural gas or propane (for propane, change ${\bf N}$ to ${\bf P}$ in the model number).

Echelon E1060s, 48" Portable Grill

E1060s-8E1N*-62-W (optional Magic View Window shown)

In addition to the features listed on page 10,

- Primary cooking surface: 48" x 22" (1,056 sq. in.)

- Warming rack surface: 48" x 8" (344 sq. in.)

- Main burners: 112,000 BTU's

- Backburners: 22,000 BTU's (11,000 x 2)

- Single Side Burner: 15,000 BTU's

- Main burners: 112.000 BTU's

- Power Burner: 60,000 BTU's









Single Side Burner

Flush mounted on left side shelf with 15.000 BTU's burner and stainless steel grate.



Power Burner

60.000 BTU's Power Burner with lid mounted on the left side.


^{*}All models available in natural gas or propane (for propane, change **N** to **P** in the model number).

Echelon Diamond Series | E790i Built-In Grill





Optional Magic View Window



Optional Infrared Burner on the left side



E790i-8E1N w/ Digital Thermometer



E790i-8E1N-W w/ Digital Thermometer & Magic View Window



w/ Analog Thermometer



w/ Analog Thermometer & Magic View Window

Echelon E790i, 36" Built-In Grill

E790i-8E1N*-W (optional Magic View Window shown)

KEY FEATURES

- · Heavy duty, patented Diamond Sear cooking grids
- · Cast stainless steel "E" burners
- Heavy gauge stainless steel dual position, adjustable warming rack
- Heavy gauge all stainless steel Zone Flavor Grids
- Push-to-Light Hot Surface Electric Ignition system w/ flash tubes
- Angled halogen 12 Volt internal oven lamps
- Contoured control panel w/ bright polished trim & polished, back-lit knobs
- Digital chrome meat & grill thermometer in control panel or angled analog thermometer in lid measuring up to 1000° F
- Seamless double wall 90° hood with feather-lite easy Lift Lid
- · Recessed high efficiency stainless steel foam rotisserie Quantum Backburner

KEY FEATURES (continued)

- Charcoal/Smoker Basket included with all Echelon grills
- Optional infrared sear burner
- Optional Magic View Window in lid
- Custom personalized name plate

SPECIFICATIONS

- Primary cooking surface: 36" x 22" (792 sq. in.)
- Warming rack surface: 36" x 8" (288 sq. in.)
- Main burners: 90,000 BTU'sBackburner: 13,000 BTU's
- Cut-out dimensions: 37"w x 23½"d x 11½"h

ECHELON TO DIAMOND SERIES

Echelon E790s, 36" Portable Grill

E790s-8EAN*-62-W (optional Magic View Window shown)

Primary cooking surface: 36" x 22" (792 sq. in.)
Warming rack surface: 36" x 8" (288 sq. in.)

Main burners: 90,000 BTU'sBackburner: 13,000 BTU'sSide Burner: 15,000 BTU's



Single Side Burner

Flush mounted on left side shelf with 15,000 BTU's burner and stainless steel grate.

Echelon E790s, 36" Portable Grill

E790s-8E1N*-71

- Primary cooking surface: 36" x 22" (792 sq. in.)

- Warming rack surface: 36" x 8" (288 sq. in.)

Main burners: 90,000 BTU'sBackburner 13,000 BTU's

- Double Side Burner: **30,000 BTU's (15,000 x 2)**



Double Side Burner


The Double side burner offers precise flame control on each burner to prepare side dishes and sauces for your meal (Two [2] 15,000 BTU's burners). Includes stainless steel grids as well as removable stainless steel cover.

Echelon Diamond Series | E660i Built-In Grill





Optional Magic View Window



Optional Infrared Burner on the left side

Echelon E660i, 30" Built-In Grill

E660i-8E1N*-W (optional Magic View Window shown)

KEY FEATURES

- · Heavy duty, patented Diamond Sear cooking grids
- · Cast stainless steel "E" burners
- Heavy gauge stainless steel dual position, adjustable warming rack
- Heavy gauge all stainless steel Zone Flavor Grids
- Push-to-Light Hot Surface Electric Ignition system w/ flash tubes
- Angled halogen 12 Volt internal oven lamps
- Contoured control panel w/ bright polished trim & polished, back-lit knobs
- Digital chrome meat & grill thermometer in control panel or angled analog thermometer in lid measuring up to 1000° F
- Seamless double wall 90° hood with feather-lite easy Lift Lid
- · Recessed high efficiency stainless steel foam rotisserie Quantum Backburner

KEY FEATURES (continued)

- Charcoal/Smoker Basket included with all Echelon grills
- Optional infrared sear burner
- Optional Magic View Window in lid
- Custom personalized name plate

SPECIFICATIONS

- Primary cooking surface: 30" x 22" (660 sq. in.)
- Warming rack surface: 30" x 8" (288 sq. in.)
- Main burners: 75,000 BTU's
- Backburner: 11,000 BTU's
- Cut-out dimensions: 31¼"w x 23½"d x 11½"h



E660i-8E1N w/ Digital Thermometer



w/ Digital Thermometer & Magic View Window



E660i-8EAN w/ Digital Thermometer



W/ Digital Thermometer & Magic View Window

^{*}All models available in natural gas or propane (for propane, change ${\bf N}$ to ${\bf P}$ in the model number).





Single Side Burner

Flush mounted on left side shelf with 15,000 BTU's burner and stainless steel grate.



Echelon E660s, 30" Portable Grill

E660s-8E1N*-62-W (optional Magic View Window shown)

- Primary cooking surface: 30" x 22" (660 sq. in.)

- Warming rack surface: 30" x 8" (288 sq. in.)


Main burners: 75,000 BTU'sBackburner: 11,000 BTU's

- Side Burner: **15,000 BTU's**



Echelon Black Diamond Series | H790i Built-In Grill





on the left side

Black Diamond H790i, 36" Built-In Grill

H790i-8E1N*-W (includes Magic View Window)

KEY FEATURES

- Heavy duty **Diamond Sear** cooking grids
- Cast stainless steel "E" burners
- Heavy gauge stainless steel dual position, adjustable warming rack
- · Heavy gauge all stainless steel Zone Flavor Grids
- Push-to-light **Hot Surface Electric Ignition** system w/ flash tubes
- Angled halogen 12 Volt internal oven lamps
- Porcelain coated finish w/ satin stainless steel trim accents & satin, back-lit knobs
- · Digital chrome meat & grill thermometer in control panel
- Seamless double wall 90° hood with feather-lite easy lift lid
- Recessed high efficiency stainless steel foam rotisserie Quantum Backburner
- Charcoal/Smoker Basket included

KEY FEATURES (continued)

- Optional Infrared Sear Burner
- · Includes Magic View Window in lid
- Custom personalized name plate

SPECIFICATIONS


- Primary cooking surface: 36" x 22" (792 sq. in.)

- Warming rack surface: 36" x 8" (288 sq. in.)

Main burners: 90,000 BTU'sBackburner: 13,000 BTU's

- Cut-out dimensions: **37"w x 23½"d x 11½"h**





Black Porcelain Coated Finish with Satin Stainless Steel Accents



Magic View Window included



Satin Stainless Steel, Back-Lit Knobs

^{*}All models available in natural gas or propane (for propane, change N to P in the model number).

Echelon Black Diamond Series | Matching Accessories



Black Diamond Power Burner

19-H5B1N*-0 (with stainless steel grids)

- Burner: 60,000 BTU's
- Cut-out Dimensions: 19"w x 18¾"d x 11½"h
- Power Burner includes black protective lid.
- Available with porcelain cast iron or stainless steel grids.



Black Diamond Double Side Burner

32815H* (with stainless steel grids)

- Burners: 30,000 BTU's (15,000 x 2)
- Cut-out Dimensions: 11½"w x 22¾"d x 11½"h
- Double Side Burner includes black protective lid.



Black Diamond Refrigerator 3598H-DR (-DL)

- Cut-out Dimensions: 20"w x 21¼"d x 34%"h
- Features Black Diamond Edition accents.
- 4.0 cubic feet of space
- Interior light and security lock & key.
- When used outdoors, it must be installed in an enclosure.



Black Diamond Trash Cabinet 53820HTSC

- Cut-out Dimensions: 21"h x 14%"w x 19%"d
- Includes two 3.25 gallon trash bins (1 black, 1 blue).
- Features Soft-Close mechanism.



Black Diamond Double Drawer

- Cut-out: 16"h x 141/2"w x 201/2"d
- Black Diamond Edition double drawer.
- Features Soft-Close mechanism.



Black Diamond Door w/ Tank Tray & Louvers 53820HSC-TL (-TR)

- Cut-out: 21"h x 141/2"w x 201/2"d
- Features Soft-Close mechanism.



Double Access Doors

53938HSC

- Cut-out: 16"h x 39"w
- Black Diamond Edition reduced height double doors.
- Features Soft-Close mechanism.



Single Access Door

53920HSC-L (-R)

- Cut-out: 21"h x 14½"w
- Black Diamond Edition single access door.
- Features Soft-Close mechanism.



Black Diamond



IH790-SMR-108BA w/ Refrigerator IH790-SMD-108BA w/ Double Drawer

- Overall Dimensions: 107½"w x 34¾"d x 36"h
- Black Diamond Edition GFRC Island with Smoke Base, Polished Black Lava Top & black trim.
- Black Diamond grill components sold separately.



Model #: IH790-SMD-108BA






AURORA FEATURE HIGHLIGHTS



Interior Halogen Lights





Seamless, 90° hood w/ Spring Assist



Dual Position Warming Rack




Optional Backburner & Rotisserie Kit



Diamond Sear Cooking Grids



Heavy Duty Flavor Grids (Zone Flavor Grids on A790 & A660 units)



Cast Stainless Steel Burners



Hot Surface Ignition



Contoured Face w/ Back-Lit Knobs


Aurora Series | Feature Highlights



Diamond Sear Cooking Grills*

All 304 stainless steel cooking grids provide more optimal cooking surface for even heat and great searing.

*U.S. Patent No.: D857,453 & D862,984



Cast Stainless Steel Burners

1/4" thick cast stainless steel "E" burners for consistent, even heat and a lifetime of durability.




Flavor Grids

16-gauge stainless steel flavor grids are engineered for durability, even heat distribution, and reduced flare-ups.



Analog Thermometer With Angled Bezel

Analog thermometer with an angled bezel for ease of reading the temperature (up to 1000°).



Halogen Interior Lights

12 Volt interior halogen lights make evening grilling a breeze.



Hot Surface Ignition

Hot surface electronic ignition provides reliable lighting for every meal. Requires 120 Volt AC power.

Aurora Series | Feature Highlights




Back-Lit Comfort Touch Knobs

Back-lit knobs (at 41°) with comfort touch grips and flame icons for convenience.



Optional Magic View Window

Optional Magic View Window available on Aurora A790 and A660 grills. Thermometer with handsome angled bezel in hood.



90 Degree Hood

Allows easy access to grilling and more efficient exhaust.




Optional Stainless Steel Backburner

Optional stainless steel backburner and a complete rotisserie kit with heavy duty motor and a polished stainless steel cover.



Adjustable, Dual Position Warming Rack

Dual position stainless steel warming rack for easier use and storage.



Optional Infrared Burner


Optional stainless steel backburner and a complete rotisserie kit with heavy duty motor and a polished stainless steel cover.

Aurora Series | A790i Built-In Grill





Optional Magic View Window



Optional Infrared Burner on the left side



A790i-8EAN w/ Backburner & Rotisserie Kit



w/ Magic View Window, Backburner & Rotisserie Kit



A790i-7EAN



A790i-7EAN-W w/ Magic View Window

Aurora A790i, 36" Built-In Grill

A790i-8EAN*-W (optional Magic View Window, Backburner and Rotisserie Kit shown)

KEY FEATURES

- Heavy duty **Diamond Sear** cooking grids
- Cast stainless steel "E" burners
- Heavy gauge stainless steel dual position, adjustable warming rack
- Heavy gauge all stainless steel **Zone Flavor Grids**
- Push-to-light **Hot Surface Electric Ignition** system with flash tubes
- Halogen 12 Volt internal oven lamps
- Gourmet control panel with brushed trim and polished, back-lit knobs
- Angled, analog thermometer in lid measuring up to 1000° F
- Seamless double wall 90° hood with feather-lite easy lift lid
- Optional backburner and rotisserie kit

KEY FEATURES (continued)

- · Optional infrared sear burner
- Optional Magic View Window in lid for A79 & A66

SPECIFICATIONS

- Primary cooking surface: 36" x 22" (792 sq. in.)
 Warming rack surface: 36" x 8" (288 sq. in.)
- Main burners: **90,000 BTU's**
- Backburner: 20,000 BTU's
- Cut-out dimensions: 37"w x 23½"d x 11½"h

Aurora A660i, 30" Built-In Grill

A660i-8EAN* (optional Backburner and Rotisserie Kit shown)

- Primary cooking surface: 30" x 22" (660 sq. in.)

- Warming rack surface: 30" x 8" (240 sq. in.)

Main burners: 75,000 BTU'sBackburner: 18.000 BTU's

- Cut-out dimensions: 31¼"w x 23½"d x 11½"h



DECE CO

Aurora A660s, 30" Portable Grill

A660s-8EAN*-62 (optional Backburner and Rotisserie Kit shown)

Primary cooking surface: 30" x 22" (660 sq. in.)

- Warming rack surface: 30" x 8" (240 sq. in.)

Main burners: 75,000 BTU's
Backburner: 18,000 BTU's
Side Burner: 15,000 BTU's





Optional Magic View Window with integrated Analog Thermometer



Optional Backburner and Heavy Duty Rotisserie Kit



Optional Infrared Burner



Flush Mounted Side Burner

*All models available in natural gas or propane (for propane, change **N** to **P** in the model number).

Aurora A540i, 30" Built-In Grill

A540i-8EAN* (optional Backburner and Rotisserie Kit shown)

- Primary cooking surface: $30\mbox{\ensuremath{\text{30}}\xspace}$ x 18 $\mbox{\ensuremath{\text{8}}\xspace}$ (540 sq. in.)

- Warming rack surface: $30\mbox{{\it "}}\ x\ 8\mbox{{\it "}}\$ (240 sq. in.)

Main burners: 63,000 BTU'sBackburner: 18,000 BTU's

- Cut-out dimensions: 32"w x 19½"d x 11½"h









Optional Backburner and Heavy Duty Rotisserie Kit



Optional Infrared Burner



Flush Mounted Side Burner

Aurora A540s, 30" Portable Grill

A540s-8EAN*-62 (optional Backburner and Rotisserie Kit shown)

- Primary cooking surface: $30^{\prime\prime}\,x\,18^{\prime\prime}\,$ (540 sq. in.)

- Warming rack surface: 30" x 8" (240 sq. in.)

Main burners: 63,000 BTU's
Backburner: 18,000 BTU's
Side Burner: 15,000 BTU's

Aurora A430i, 24" Built-In Grill

A430i-8EAN* (optional Backburner and Rotisserie Kit shown)

Primary cooking surface: 24" x 18" (432 sq. in.)
Warming rack surface: 24" x 8" (192 sq. in.)

Main burners: 50,000 BTU'sBackburner: 13,000 BTU's

- Cut-out dimensions: 25½"w x 19½"d x 11½"h



Aurora A430s, 24" Portable Grill

A430s-8EAN*-62 (optional Backburner and Rotisserie Kit shown)

Primary cooking surface: 24" x 18" (432 sq. in.)
Warming rack surface: 24" x 8" (192 sq. in.)

Main burners: 50,000 BTU'sBackburner: 13,000 BTU'sSide Burner: 15,000 BTU's







Optional Backburner and Heavy Duty Rotisserie Kit



Optional Infrared Burner



Flush Mounted Side Burner

Aurora Series | A430s Post Mount Grills

Aurora A430s, 24" Patio Post Mount Grill

A430s-8EAN*-P6 (optional Backburner and Rotisserie Kit shown)

Primary cooking surface: 24" x 18" (432 sq. in.)
Warming rack surface: 24" x 8" (192 sq. in.)

Main burners: 50,000 BTU'sBackburner: 13,000 BTU's



Aurora A430s, 24" In-Ground Post Mount Grill

A430s-8EAN*-G6 (optional Backburner and Rotisserie Kit shown)

Primary cooking surface: 24" x 18" (432 sq. in.)
Warming rack surface: 24" x 8" (192 sq. in.)

Main burners: 50,000 BTU'sBackburner: 13,000 BTU's







Optional Backburner and Heavy Duty Rotisserie Kit



Optional Infrared Burner



1-Hour Automatic Timer on Post

Aurora A830i Gas/Charcoal Combo Built-In

A830i-8EAN*-CB (optional Backburner and Rotisserie Kit shown)

KEY FEATURES (continued)

- Halogen Lights and Backburner for the A830i model are located on the gas side of the grill only.

SPECIFICATIONS

• Primary Cooking Surface: $\begin{array}{ccc} Gas \ Side & 24" \times 18" \\ Charcoal \ Side & 22" \times 18" \end{array} = (828 \ sq. \ in.)$

Main Burners: 50,000 BTU's
Backburner: 13,000 BTU's
Charcoal Igniter: 26,000 BTU's

- Cut-out Dimensions: 50¼"w x 19½"d x 11½"h



AURORA



Optional Backburner and Heavy Duty Rotisserie Kit on the Gas Side



Charcoal/Wood Feed Door with Adjustable Pan



Charcoal Igniter (26,000 BTU's)



Ash Catch

Aurora A830s Gas/Charcoal Combo Portable

A830s-8EAN*-61-CB (optional Backburner and Rotisserie Kit shown)

KEY FEATURES (continued)

 Halogen Lights and Backburner for the A830s model are located on the gas side of the grill only.

SPECIFICATIONS

- Primary Cooking Surface: Gas Side Charcoal Side Charcoal Side $22" \times 18" = (828 \text{ sq. in.})$

Main Burners: 50,000 BTU's
Backburner: 13,000 BTU's
Charcoal Igniter: 26,000 BTU's



^{*}All models available in natural gas or propane (for propane, change N to P in the model number).



Choice C650i, 36" Built-In Grill C650i-RTIN*

KEY FEATURES

- Heavy duty **Diamond Sear** cooking grids
- Tubular stainless steel U-shaped burners
- Heavy gauge stainless steel dual position, adjustable warming rack
- · Heavy gauge all stainless steel Flavor Grids
- Turn-to-Light Ignition System (no power or batteries required)
- Angled, analog thermometer in lid measuring up to 1000° F
- Seamless, double wall 90° Hood

SPECIFICATIONS

- Primary cooking surface: 36" x 18" (648 sq. in.)

- Warming rack surface: 36" x 8" (288 sq. in.)

- Main burners: 69,000 BTU's

- Cut-out dimensions: 37¾"w x 19½"d x 11½"h



CHOICE



Angled Analog Thermometer



Diamond Sear Cooking Grids



Turn-to-Light Ignition System



U-Shaped S.S. Burners

Choice Series | Built-In and Post Mount Grills



Choice C540i, 30" Built-In Grill C540i-RTIN*

- Primary cooking surface: 30" x 18" (540 sq. in.)

- Warming rack surface: 30" x 8" (240 sq. in.)

- Main burners: 57,000 BTU's

- Cut-out dimensions: 32"w x 19½"d x 11½"h



Choice C430i, 24" Patio Post Mount Grill C430s-RT1N*-P6

- Primary cooking surface: 24" x 18" (432 sq. in.)

- Warming rack surface: 24" x 8" (240 sq. in.)

- Main burners: 46,000 BTU's



Choice C430i, 24" Built-In Grill C430i-RTIN*

- Primary cooking surface: 24" x 18" (432 sq. in.)

- Warming rack surface: 24" x 8" (240 sq. in.)

- Main burners: 46,000 BTU's

- Cut-out dimensions: 25½"w x 19½"d x 11½"h




Choice C430i, 24" In-Ground Post Mount Grill C430s-RTIN*-G6

- Primary cooking surface: 24" x 18" (432 sq. in.)

- Warming rack surface: 24" x 8" (240 sq. in.)

- Main burners: 46,000 BTU's

CHOICE



Seamless, 90° Hood



Adjustable, Dual Position Warming Rack



Heavy Gauge Flavor Grids



1-Hour Automatic Timer on Post Units



Regal I Drop-In Grill **34-S2S1N*-A** (with Backburner & Rotisserie shown)

- Primary cooking surface: 30" x 18" (540 sq. in.)

- Warming rack surface: 30" x 8" (240 sq. in.)

- Main burners: 66,000 BTU's

- Backburner (if equipped): 22,000 BTU's

- Cut-out dimensions: 41½"w x 20½"d x 18"h

• Features patented Diamond Sear cooking grids.

- Available without rotisserie and backburner; Model #: 34-S1S1N*-A



LEGACY

Collection

The uniquely-designed, exclusive Drop-In grill brings a simple, streamlined style to your outdoor kitchen

^{*}All models available in natural gas or propane (for propane, change **N** to **P** in the model number).

Legacy Collection | Deluxe Grills

Deluxe Gourmet Drop-In Grill

3C-S1S1N*-A

- Primary cooking surface: 23" x 16" (368 sq. in.)

- Warming rack surface: 23" x 8" (184 sq. in.)

- Main burners: 42,000 BTU's

- Cut-out dimensions: 29½"w x 16½"d x 14"h



Deluxe Classic Drop-In Grill

31-S1S1N*-A

- Primary cooking surface: 23" x 16" (368 sq. in.)

- Warming rack surface: 23" x 8" (184 sq. in.)

- Main burners: 42,000 BTU's

- Cut-out dimensions: 24½"w x 19¼"d x 12"h



Deluxe Built-In Grill

11-S1S1N*-A

- Primary cooking surface: 23" x 16" (368 sq. in.)

- Main burners: 42,000 BTU's

- Cut-out dimensions: 24¾"w x 17¾"d x 12"h



LEGACYCollection



Drop-In Grills

The Fire Magic Legacy Drop-In grills are an exclusively designed, space conscious unit for a unique look. Only Fire Magic offers the Drop-In grill to enhance your outdoor kitchen.



Cast Stainless Steel Burners

Cast stainless steel burners offer a classic durability that Fire Magic is known for.



30" S.S. Charcoal Built-In Grill (14-scoic-A shown)

- Primary cooking surface: 30" x 18" (540 sq. in.)

- Warming Rack surface: 30" x 12" (360 sq. in.)

- Cut-out dimensions: 32¼"w x 19¾"d x 12"h

24" S.S. Charcoal Built-In Grill (12-sco1c-A)

- Primary cooking surface: 24" x 18" (432 sq. in.)

- Warming Rack surface: 24" x 12" (288 sq. in.)

- Cut-out dimensions: 26¼"w x 19¾"d x 12"h

30" S.S. Charcoal Portable Grill (24-sco1c-61 shown)

- Primary cooking surface: 30" x 18" (540 sq. in.)

- Warming Rack surface: 30" x 12" (360 sq. in.)

24" S.S. Charcoal Built-In Grill (22-sco1c-61)

- Primary cooking surface: 24" x 18" (432 sq. in.)

- Warming Rack surface: 24" x 12" (288 sq. in.)





CHARCOAL

Grills

High performance charcoal grills are available in a variety of models including Built-In, Portable, Post Mount, and Drop-In. Fire Magic delivers quality and style to the charcoal grill enthusiast.



Adjustable Hood Vents

Stainless Steel Charcoal Grills feature a smoker hood with adjustable hood vents to regulate airflow.

Charcoal Grills

24" S.S. Charcoal Patio Post Mount Grill (22-scoic-P6 shown)

Primary cooking surface: 24" x 18" (432 sq. in.)
Warming Rack surface: 24" x 12" (288 sq. in.)

• All 304 stainless steel post and stand.

24" S.S. Charcoal In-Ground Post Mount Grill (22-sco1c-G6)

Primary cooking surface: 24" x 18" (432 sq. in.)
Warming Rack surface: 24" x 12" (288 sq. in.)

- All 304 stainless steel post.



31" Firemaster Drop-In Grill (3324* shown)

Cooking surface: 30" x 18" (540 sq. in.)
 Cut-out dimensions: 31¼" w x 21¼"d x 12"h

24" Firemaster Drop-In Grill (3329*)

Cooking surface: 23" x 16" (368 sq. in.)
 Cut-out dimensions: 24¼"w x 19¼"d x 12"h

- Designed to drop into the top of your island.
- Cooking grids must be ordered separately.



32" Lift-A-Fire Built-In Grill (3334* shown)

Cooking surface: 30" x 18" (540 sq. in.)
 Cut-out dimensions: 32¼"w x 19¾"d x 12"h

24" Lift-A-Fire Built-In Grill (3339*)

Cooking surface: 23" x 16" (368 sq. in.)
 Cut-out dimensions: 24¾"w x 17¾"d x 12"h

- Cooking grids must be ordered separately.



CHARCOAL Grills



Adjustable Charcoal Pan

All charcoal grills feature a crank handle that allows you to adjust the height of the charcoal pan.



Integrated Warming Rack

Movable warming rack that adds a second level for optimum smoking performance. Stays horizontal (when opened or closed) for dual level smoking.

Electric Grills

ELECTRIC GRILLS

The Fire Magic^{*} Electric Grill provides quick, clean, and easy grilling. Great for patios with limited space, or where gas fuel is unavailable.

FEATURE HIGHLIGHTS

- All 304 stainless steel construction
- 252 sq. inches of grilling space
- 120 Volt. Just plug in and use
- 20 AMP minimum required
- Over 100 inches of heating element
- Double walled oven lid
- Substantial (largest, thickest) heating element for faster, hotter cooking

- Optional rotisserie kit upgrade
- Heats up to 800° F (1800 watt grill)
- Stainless steel cooking grids
- Digital thermometer with thermostatic control and meat probe for precision grilling
- · Easy to clean drip tray
- · Removable warming rack

Electric Table Top Grill

- Cooking Surface: 15½" x 16¼" (252 sq. in.)

- Warming Rack Surface: 16" x 4" (64 sq. in.)

- Power Required: 120 Volt



Electric Patio Post Mount Grill

E250s-1Z1E-P6

- Cooking Surface: 15½" x 16¼" (252 sq. in.)

- Warming Rack Surface: 16" x 4" (64 sq. in.)

- Power Required: 120 Volt

• Folding side shelves for easy storage.

• All 304 stainless steel post and stand.





DC250-D-44SM

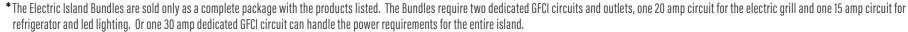
- Dimensions: 44"w x 24"d x 36"h
- Components included in the bundle:
- GFRC Island in Smoke finish
- E250i-1Z1E-DC Electric Built-In Grill
- 53803SC Triple Drawer
- L.E.D. lights at the bottom of the island

Electric Grill Island Bundle with Refrigerator *

DC250-44SM

- Dimensions: 44"w x 24"d x 36"h
- Components included in the bundle:
- GFRC Island in Smoke finish
- E250i-1Z1E-DC Electric Built-In Grill
- 3598-DR Refrigerator
- 53802SC Double Drawer
- L.E.D. lights at the bottom of the island





Echelon Gourmet Griddle

GOURMET GRIDDLE

Fire Magic's new **Gourmet Griddle** is perfect for outdoor cooking of everything from fried rice and fajitas to bacon and eggs. Take outdoor cooking to a new level with the Echelon E660i(s) Gourmet Griddle.

FEATURE HIGHLIGHTS

- All 304 stainless steel construction
- Expansive 30" x 18" cooking area
- 3/8" thick stainless steel griddle surface for years of warp-free performance
- Dual heavy duty stainless steel burners combining to provide up to 45,000 BTU's
- Hot surface ignition and two back-lit control knobs to provide two-zone cooking
- Two-piece drip collector trough over two ports that funnel the excess grease to the drip pan below
- Built-in model has same cut-out dimensions as E660i grill
- Stainless steel cover protects griddle when not in use
- Handles on stainless steel cover for ease of removal and replacement



Echelon Gourmet Built-In Griddle

- Cooking Surface: 30" x 18" (540 sq. in.)

- Main Burners: 45,000 BTU's

- Cut-out Dimensions: 31¼"w x 23½"d x 11½"h



Echelon Gourmet Portable Griddle

- Cooking Surface: **30" x 18" (540 sq. in.)**

- Main Burners: 45,000 BTU's





3/8" Thick Griddle Surface

3/8" thick stainless steel griddle surface for years of warp-free performance.



U-Shaped S.S. Burners

14-gauge stainless steel burners for durability and even heat.



Drip Collector Trough

Two-piece drip collector trough over two ports that funnel the excess grease to the drip pan below.

^{*}All models available in Natural Gas or Propane (for Propane, change N to P in the model number).



SIDE COOKERS

Power Burners, Side Burners, and Searing Stations

Fire Magic* Power Burners, Side Burners, and Searing Stations are designed as companion cookers to Fire Magic grills. All side cookers feature a matching face for either Echelon Diamond or Aurora models, as well as back-lit control knobs, hot-surface ignition, and a power switch. All Echelon accessories plug in to the Echelon Diamond Grill transformer for power and Aurora accessories plug into the Aurora transformer.

Power Burners Feature Highlights

- Outstanding side cooker provides versatility in cooking.
- Up to 60,000 BTU's of cooking power, knob on left for inner burner has a range of 3,000-15,000 BTU's. Larger knob on right for outer burner has a maximum of 45,000 BTU's.
- Back-lit control knobs for added aesthetics and visibility.
- The **10" diameter, Heat Concentrating Flame Collimator** focuses heat in the center 25% of unit (for wok cooking, turkey frying or any other dish needing up to 190 BTU/sq. in. of heat).
- Power switch for easy operation.
- Power Burner Plugs in to the Echelon Diamond or Aurora Grill transformer for power.



Echelon Power Burner

19-5B1N*-O (w/ Stainless Steel Grid)
19-5B2N*-O (w/ Porcelain Cast Iron Grid, shown)

- Burners: 60.000 BTU's

- Cut-out: 19"w x 1834"d x 111/2"h

 The Echelon Power Burner is the largest, most powerful side cooker available and provides the high heat that's perfect for wok cooking or frying a turkey! Offering a range of 3,000 to 60,000 BTU's.



Aurora Power Burner

19-7B1N*-0 (w/ Stainless Grid, shown)
19-7B2N*-0 (w/ Porcelain Cast Iron Grid)

- Burners: 60,000 BTU's

- Cut-out: 19"w x 18¾"d x 11½"h

 The Aurora Power Burner is the largest, most powerful side cooker available. It provides a range of BTU's from 3,000 to 60,000.
 Available with porcelain cast iron or stainless steel grids.

POWER BURNERS



10" Flame Collimator

The 10" dia. Heat Concentrating Flame Collimator focuses heat in the center 25% of unit (for wok cooking, turkey frying or any other dish needing up to 190 BTU/sq. in. of heat).



Double Cast Brass Burner

Up to 60,000 BTU's of cooking power: Inner burner has a range of 3,000-15,000 BTU's, larger outer burner has a maximum of 45,000 BTU's.



S.S. Griddle Adapter (#3683)

New Griddle Adapter allows you to use <u>both sizes</u> of Stainless Steel Griddles on your Fire Magic^{*}
Power Burner. (sold separately)

Side Cookers | Side Burners

Echelon Double Side Burner

32815

- Burners: 30,000 BTU's (15,000 x 2) - Cut-out: 11½"w x 22¾"d x 11½"h

• Enjoy precise flame control on each burner to prepare side dishes and sauces for your meal (Two [2] 15,000 BTU's burners).



Echelon Single Side Burner

32795-1

- Burner: **15,000 BTU's**

- Cut-out: 11½"w x 14"d x 11½"h

• The Echelon Single Side Burner features a 15,000 BTU's burner, precise flame control valve, and stainless steel cover.



Aurora Double Side Burner

32817

- Burners: 30,000 BTU's (15,000 x 2) - Cut-out: 11½"w x 22¾"d x 11½"h

 The Double side burner offers precise flame control on each burner to prepare side dishes and sauces for your meal (Two

[2] 15,000 BTU's burners).



Aurora Single Side Burner

32797-1

- Burner: 15,000 BTU's

- Cut-out: 11½"w x 14"d x 11½"h

- Features of this single side burner include a 15,000 BTU's

burner, and precise flame control valve.





Drop-In Side Burner

3280

- Burner: **15,000 BTU's** - Cut-out: **8¾"w x 14¼"d**

 Drops into the top of island. Features include 15,000 BTU's sealed burner, precise flame control valve, and stainless steel cover.



Side Cookers | Searing Stations

Echelon Double Searing Station

32885-1

- Burners: 32,000 BTU's

- Cut-out: 19"w x 18¾"d x 11½"h

 With the Echelon Double Searing Station, prepare restaurantquality steaks. When steaks are flash-cooked up to 1200° using infrared technology plus Diamond Sear cooking grids, juices are locked in and meats are tender and full of flavor.



Echelon Searing Station

32875-1

- Burner: 24,000 BTU's

- Cut-out: 14"w x 22%"d x 111/2"h

 Sear favorites such as ahi tuna and marbled fillet mignon to perfection with 24,000 BTU's and up to 1000° of infrared heat. Perfect for an amazing seared steak. Includes the new Diamond Sear cooking grids.



Aurora Double Searing Station

32887-1

- Burners: **32,000 BTU's**

- Cut-out: 19"w x 1834"d x 111/2"h

 With the Aurora Double Searing Station steaks are flashcooked at 1200°, juices are locked in and meats are tender and full of flavor. With 32,000 BTU's of infrared heat and Diamond Sear cooking grids, the double searing station is a welcome companion to your Fire Magic* grill.



Aurora Searing Station

32877-1

- Burner: 24,000 BTU's

- Cut-out: 14"w x 22%"d x 111/2"h

 This single searing station flash cooks up to 24,000 BTU's and up to 1000° of infrared heat locking in juices for tender meat and full flavor upon Diamond Sear cooking grids.
 Perfect for an amazing seared steak.







REFRIGERATION

PRODUCTS and

REFRESHMENT

CENTERS



Refrigeration Products | Outdoor Rated Refrigerator & Kegerator

Outdoor Rated Refrigerator

3589-DR (Model w/ right door hinge, shown) **3589-DL** (Model w/ left door hinge)

- Cut-out Dimensions: 24"w x 27"d x 35"h

- 5.1 cubic feet of storage
- · Internal digital thermometer
- Adjustable shelves
- LED internal light
- Lock and key
- Fire Magic[®] style handle
- Extra storage space available in the door
- UL listed for outdoor use



Outdoor Rated Kegerator

3594-DR (Model w/right door hinge) **3594-DL** (Model w/left door hinge, shown)

- Cut-out Dimensions: 24"w x 27"d x 35"h
- Double tap kegerator
- · Internal digital thermometer
- Closed door assist with lock and key system ensures your beverages will stay cold and secure
- Can accommodate a full, half, quarter or one-sixth sized kegs
- Metal shelves included to convert to a full refrigerator when not storing a keg
- UL listed for outdoor use



REFRIGERATION PRODUCTS



Lock and Key

Lock and key to ensure beverages will stay cold and secure.



Digital Thermometer

Internal digital thermometer to maintain proper temperature for your beverages.



Kegerator accommodates a full, half, quarter or one-sixth sized kegs.

REFRIGERATION PRODUCTS



AUTOMATIC OUTDOOR ICE MAKER



Stores up to 27 lbs of ice



Produces clear, bell-shaped ice cubes

Refrigeration Products | Refrigerators & Ice Maker



Refrigerator

3598

- Cut-out Dimensions: 20"w x 21¾"d x 34¼"h
- Interior light and security lock and key.
- Reversible door hinge.
- When used outdoors, it must be installed in an enclosure.

Automatic Outdoor Ice Maker

5597

- Minimum Cut-out Dimensions: 15¼"w x 25¼"d x 34"h
- Outdoor rated ice maker produces 63 lbs of ice in a 24 hour period.
- Capable of storing up to 27 lbs of individual clear, bell-shaped ice cubes.
- UL listed for outdoor use.
- Continuously produces ice on demand as ice used.
- Suitable for outdoor or indoor applications.
- Reversible door features horizontal handle that doubles as a Towel Bar.

DESCRIPTION	SPECIFICATIONS
Unit Dimensions (door closed)	15" w x 25¼" d x 34"- 35" h*
Rated Power	120V / 9A Max / 60Hz
Power	Max 500W
Net Weight	110 lbs
Gross Weight	140 lbs
Ice Production	63 lbs per 24 hours**
Ice Storage	up to 27 lbs

^{*} Height may be adjusted from 34" to 35". Depth includes door and handle.



Premium Refrigerator

3598-DR (Model w/right door hinge, shown) **3598-DL** (Model w/left door hinge)

- Cut-out Dimensions: 20"w x 21%"d x 34%"h
- 4.0 cubic feet of storage space.
- Custom-designed door is fabricated with a heavy-duty handle and square edges to match doors, drawers, and other accessories.
- Handy lock keeps contents safe.
- · When used outdoors, it must be installed in an enclosure.





Horizontal handle that doubles as a towel bar (towel included)



Ice Scoop Included

^{**} Actual quantity of ice produced can vary with conditions.

Refreshment Centers | Refreshment Centers, Beverage Butler, & Bar Caddy



Refreshment Center

3596A

- Cut-out dimensions: 25"w x 25"d x 12"h
- Insulated walls, bottom drain, in-front shelving, attached bottle opener, included drain kit, Echelon styled face and hinged removable lid.



Drop-In Refreshment Center

33596

- Cut-out dimensions: 25"w x 23%"d x 12%"h
- Use like an ice cooler in your grill island to keep soda, beer or other beverages cold and frosty. Includes handy drain kit and hinged removable insulated lid.



Beverage Butler

3835

1D-S0

- Cut-out dimensions: 32½"w x 20"d x 12"h *
- Stainless Steel Construction including SS Sink and Mixer Faucet, Insulated Ice Chest with removable lid, Front Beverage Caddy with Towel Rack, Bottle Opener, removable Cutting Board, and Condiment Trays.



- Cut-out dimensions: 14"w x 22%"d x 12"h
- Bar Caddy comes equipped with a towel bar, bottle opener, sliding storage drawer, two stainless steel bottle sleeves and an installation hanger.
- · Available with the optional steam warming accessory.

BEVERAGE BUTLER KEY FEATURES



Stainless Steel Mixer Faucet



Removable Bamboo Cutting Board



Removable Condiment Trays



Towel Rack & Bottle Opener

^{*}An additional cutout is required for the faucet, refer to the owner's manual for complete specifications and requirements.

ISLAND SYSTEMS

GLASS FIBER REINFORCED CONCRETE ISLAND SYSTEMS

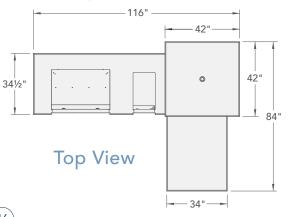
Constructed from durable Glass Fiber Reinforced Concrete (GFRC) and easily assembled on site, these Island Systems are designed specifically for Fire Magic* equipment and make a stunning statement in any backyard.

Models include islands with Café Blanco island bases and contrasting polished GFRC Smoke counter tops as well as the "Reclaimed Wood" series.



DL660 L-Shape "Reclaimed Wood" **Island Systems**

L-Shape islands feature a "Reclaimed Wood" style French Barrel Oak (FO) or new weathered look Silver Pine (SP) base finishes with Polished Black Lava counter tops. The elevated corner section is perfect for seating and has a hole for a locally sourced umbrella. Showcasing an E660i Echelon grill, there are three choices of accessories for the return side (Kegerator, Refrigerator, or Medium Pantry Drawer). All versions include an additional storage door access on the outside and a metal shelf behind the double doors to keep items off the ground.



Dimensions: 116"w x 84"d x 421/2"h

MODEL#	RETURN SIDE ACCESSORY	BASE COLOR
IL660-FOK-116BA	Kegerator (shown)	
IL660-FOR-116BA	Refrigerator	French Barrel Oak (FO)
IL660-FOD-116BA	Medium Pantry	
IL660-SPK-116BA	Kegerator	Silver Pine
IL660-SPR-116BA	Refrigerator	(SP)
IL660-SPD-116BA	Medium Pantry	(31)
	1	1

Required Components (sold separately):

- E660i Built-in grill
- 32814 Double side burner
- 53802SC Double Drawer
- 53934SC Double Door
- 53920SC-R (-L) Single access door
- 53820SC-TL (-TR) Single access door w/tank tray & louvers [or 53920SC-R (-L) - Single access door or 53820TSC - Trash Cabinet]
- 5520-11T (1-hr) or 5520-13T (3-hr) S. S. Timer Box

Plus your choice of:

- 3594-DR (-DL) Outdoor Kegerator
- 3589-DR (-DL) Outdoor Refrigerator
- 54018S Medium Pantry Drawer





Additional Access Doo

Island Systems













77" Reclaimed Wood Island Systems

Dimensions: 77"w x 34%"d x 36%"h

MODEL#	ISLAND DESCRIPTION
ID660-FOD-77BA	w/ French Barrel Oak (FO) base
ID660-SPD-77BA	w/ Silver Pine (SP) base

Required Components (sold separately):

- E660i or A660i 30" Built-in grill or E660i Gourmet Griddle
- 32815 or 32817 Double side burner
- 53802SC Double drawer
- 53934SC Double door
- 53820SC-TL (-TR) Single access door w/tank tray & louvers [or 53920SC-R (-L) - Single access door or 53820TSC - Trash cabinet]
- 5520-11T (1-hr) or 5520-13T (3-hr) Stainless Steel Timer Box

ID790 GFRC Island Systems

Dimensions: 107½"w x 34¾"d x 36"h

MODEL#	ISLAND DESCRIPTION
ID790-CBR-108SM	w/ Refrigerator
ID790-CBD-108SM	w/ Double Drawer

<u>Required Components</u> (sold separately):

- E790i or A790i Built-In Grill
- 32815 or 32817 Built-In Double Side Burner
- 3598-DR (-DL) Refrigerator (for ID790-CBR-108SM)
- **53802SC** or **33802** Double Drawer (for ID790-CB**D**-108SM)
- 53938SC or 33938S Reduced Height Dbl. Access Doors
- 53920SC-R (-L) or 33920-SR (-SL) Vertical Single Access Door
- 5520-11T (1-hr) or 5520-13T (3-hr) Stainless Steel Timer Box

ID430 GFRC Island Systems

Dimensions: 76¼"w x 34¾"d x 36"h

MODEL #	ISLAND DESCRIPTION
ID430-CBR-75SM	w/ Refrigerator
ID430-CBD-75SM	w/ Double Drawer

Required Components (sold separately):

- A430i or C430i Built-In Grill
- **3598-DR (-DL)** Refrigerator (for ID430-CB**R**-75SM)
- **53802SC** or **33802** Double Drawer (for ID430-CB**D**-75SM)
- 53914SC-R (-L) or 33914-SR (-SL) Horizontal Single Access Door
- 53920SC-R (-L) or 33920-SR (-SL) Vertical Single Access Door
- 5520-11T (1-hr) or 5520-13T (3-hr) Stainless Steel Timer Box

PREMIUM ACCESSORIES



Premium Accessories

Pizza Stone Kit

3514

- 16¼" x 16¼" stainless steel frame
- 14" x 14" x 5/8" durable cordierite* baking stone
- 12" x 19" wooden pizza peel
- The Pizza Stone Kit includes everything you need to make artisan style pizzas on Echelon and Aurora Fire Magic* gas grills.
- Better control of heat for optimal results.
- 3-year warranty.



* Cordierite pizza stones are extremely durable and are built to outlast all others. Cordierite is a mineral known for its ability to handle extreme temperatures well. It's thermal shock resistant, you can take a cordierite stone from a low temperature to a very high temperature without the risk of breaking it. These stones can literally handle all the heat your grill can dish out and still keep cranking out pizzas year after year.

STAINLESS STEEL FAUCET & DOUBLE SINK

The new **Stainless Steel Mixer Faucet** and under-mount **Double Sink** may be used together to complement and enhance any outdoor kitchen conception...modern or traditional.



Stainless Steel Mixer Faucet

- Stainless steel construction with hot and cold capabilities.





Double Sink

383

• Stainless steel construction under-mount double sink (30" x 16") with a drain plug on each side.

Premium Accessories

Sink & Faucet

3587 & 3588

- Cut-out: 14"w x 14"d x 17"h
- Adds convenience and functionality to your outdoor kitchen. Purchase separately or together. Sink measures
 15" x 15" x 6" and requires a 17" clearance underneath.



Protective Grill Covers

Various "F" Styles

 Custom fitted to Fire Magic[®] grills and accessories, these black covers are manufactured with a PVC exterior and Polyester "breathable" interior providing excellent protection to any Fire Magic[®] product.



Charcoal/Smoker Basket

3564-1 (Fits 18" deep Aurora Grills)

3564-2 (Fits All Echelon grills & 22" deep Aurora grills)

• Cooking with wood chunks or charcoal is easier than ever. Basket sits on top of the burner, gas burners ignite the chunks or coals. Includes smoker cover and bottom tray that catches ashes for easy clean-up. Includes easy to use safety cover lifter.



Warming Rack Extender 3682A

- Dimensions: 14"w x 7"d
- Add 100 square inches of indirect grilling (or warming) space to 22" deep Echelon and Aurora Grills with the Warming Rack Extender, simply hook on the rear edge of the existing warming rack.



Stainless Steel Griddles

3515A (Fits 18" deep Aurora Grills)

3516A (Fits All Echelon grills & 22" deep Aurora grills) **3518** (Fits All Echelon grills & 22" deep Aurora grills)

 This unique grilling accessory heats up fast and allows you to cook all your meals in your outdoor kitchen.



Power Burner/Dbl. Searing Station Griddle Adapter

3583 (Used with 3515A & 3516A Stainless Steel Griddles)

 Griddle Adapter allows use of both sizes of Fire Magic* Stainless Steel Griddles on your Fire Magic* Power Burner or Double Searing Station.



Cast Iron Griddles

3512A (Fits 18" deep Aurora Grills)

3513A (Fits All Echelon grills, 22" deep Auroras & Dbl. Side Burners)

 Griddle available for the Fire Magic double side burner as well as the Echelon and Aurora grills. Perfect for breakfast, grilled vegetables, or fajitas.



Grilling Tray

3567

- Dimensions: 131/2"w x 143/4"d
- Expand your cooking horizons with the Fire Magic^{*}
 Grilling Tray. The durable black porcelain finish, angled sides and easy access low profile front makes cooking smaller food on your Fire Magic^{*} grill a snap!



Premium Accessories

Built-In Beverage Center

Model w/Echelon Style Face: **1D-SSD** (shown) Model w/Aurora Style Face: **1D-SSA**

- Cut-out: 36¾"w x 23½"d x 12"h
- Features top storage shelf with rail, faucet with sink and drain, removable bamboo cutting board, storage drawer, wine glass holder, halogen lights, covered heavy-duty blender, insulated ice drawer, and 2 condiment holders.



Paper Towel Holder 53812

- Cut-out: 12"w x 8"d x 91/4"h

• Accepts and protects regular or jumbo rolls.



Cut & Clean Combo

53816

- Cut-out: 9½"w x 4½"d x 15"h
- Allows you to slice and dice on a Fire Magic* bamboo cutting board, then sweep debris right into the Fire Magic* trash container or basic trash can via a deep stainless steel trash chute. Chute measures 14¾".
 Stainless steel lid included.



Blender w/ Stainless Steel Hood 3284A

- Cut-out: 8¾"w x 14¼"d

 Fire Magic's Blender is the perfect companion for any outdoor kitchen, bar caddy, or beverage center. The attractive and sturdy stainless steel cover protects the 675-watt motor from the elements.



Five-Piece Tool Set

 Packed in a handsome zippered nylon logo case, our 5-piece tool set includes stainless steel tongs, meat fork, silicone-tipped basting brush, slotted flat spatula with serrated edges and built-in bottle opener and a two-sided grill brush.



Trash Container

53825-T

- Cut-out: 1234"w x 20"d x 24"h
- Constructed of stainless steel with a hands-free foot lever, the door easily slides open to reveal a 10.5 gallon trash can. Fully enclosed.
- · Great for use under the Cut & Clean Combo.



Wok

3572

 Hard-anodized stick-resistant lined interior surface measures 14" in diameter.



Premium Accessories

Gas Timer Box

5520-11T (1-hour timer) **5520-13T** (3-hour timer)

- Cut-out: 6½"w x 6½"h
- Overall dim. w/ flange: 7¾"w x 2½"d x 7¾"h
- Clean and attractive 304 stainless steel connection box with automatic timer (1-hour or 3-hour).
- · Matches Premium Flush (5-series) doors and drawers.



Gas Connection Box

5520-01T

 Gas connection box with quick disconnect and 1-hour timer. Clean and attractive 304 stainless steel box.



Automatic Timers

3090 (3-hour timer) **3092B** (1-hour timer)

- Fire Magic's 3-hour, and 1-hour, timers automatically shut off gas flow at pre-set times.
- Easy to install.
- Great for apartment and condominium use.



Grill Light

3574

 This halogen 10 watt bulb makes evening grilling easy.
 When using the light on a grill without backburner, a light bracket must be ordered. Aurora Light Bracket: 3600-43, Legacy Light Bracket: 3600-18-SP.



Turkey Fryer Kit

3570

 You'll be amazed at how tender a deep-fried turkey can be. Kit includes pot, inner basket with sturdy handle and thermometer probe. Great as a crab or corn pot.



Bamboo Cutting Board

3582-1

- Dimensions: 14"w x 12"d


 This durable and functional Bamboo Cutting Board is perfect for preparing meats and vegetables for grilling.



Rotisserie Basket

3618

 A versatile, stainless steel basket for skewers, burgers, ribs or fish.



Turkey Holder

3615E

This sturdy holder is also perfect for beef, pork and lamb roasts.



Chicken Holder

3617E

• Enjoy a golden, succulent chicken the quick and easy way!



Premium Accessories | Insulating Liner and Vent Hood

Insulating Liner

The Insulating Liner facilitates installation of built-in Fire Magic[®] grills into wood, composite or other combustible enclosures when used with non-combustible counter tops. Sizes are available for all Echelon, Aurora and Legacy Deluxe grills as well as Power Burners & Searing Stations.

Feature Highlights:

- Hanger for easy installation
- Reduced clearance
- No additional support beneath the liner required
- 304 stainless steel construction
- Pre-assembled in box

Available Insulating Liner Models Used with Echelon **E1060i** Built-In Grills 3185-52 3186-52 Used with Echelon **E790i** & Aurora **A790i** Built-In Grills 3176-52 Used with Echelon E660i & Aurora A660i Built-In Grills Used with Aurora A540i & Choice C540i Built-In Grills 23150-52 Used with Aurora A430i & Choice C430i Built-In Grills 23130-52 Used with Choice C650i Built-In Grill 3177-52 Deluxe Built-In Grill 3100-51 Power Burner & Double Searing Station 3278-52 3287-52 **Searing Station**

Vent Hood

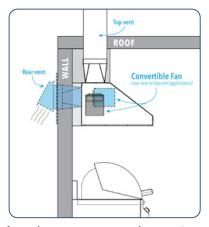
Fire Magic's Power Vent Hood is designed specifically for the outdoor grilling environment to exhaust excess smoke and heat from covered patios. The 1200 CFM dual fan design may be configured to vent either vertically or horizontally to suit the application. Powerful undermount halogen lamps illuminate the space for evening grilling.



Vent Hood Specifications		
Electrical requirements	120VAC / 60 Hz / 15 AMP min. / GFCI outlet	
Blowers (2)	1,200 CFM (600 CFM Each)	
Power Consumption	1,010 watts	
Halogen Lights Rating	120V / 50 watt halogen light bulb	

Feature Highlights:

- Powerful, convertible (top-vent or rear-vent) dual blowers (1200 CFM total) specifically designed and engineered to quickly extract smoke, heat, grease, and odors from the front or rear of the hood
- High quality brushed 304 stainless steel construction with seamless polished edges
- Dual halogen under-mount lamps provide generous light for evening grilling



- Thermal safety sensor automatically activates fans when temperature reaches 140° F
- On demand control knobs offer a high and low setting for lights and fan
- Anodized aluminum filters remove easily and are dishwasher safe
- Available in 36", 42", 48", and 60" widths



DOORS & DRAWERS

FLUSH MOUNTED

Doors & Drawers (5 Series)



Featuring heavy-duty handles with cast stainless steel mounts, these 304 stainless steel doors and drawers are designed to close flush with the frame using a strong magnetic latch. Flush Mounted Doors and Drawers are filled with polyurethane foam for insulation and a solid feel. A continuous rain guard protects from water getting into your custom enclosure. In addition, most 5-Series doors and drawers now have



a soft-close feature for smooth transition while opening and closing. Available in a variation

of door and drawer configurations and sizes. With so many options there is a combination available to meet any outdoor kitchen storage need. Pantry sealed and gasketed Door/Drawer combos feature self-closing, magnetic seal drawers.

Doors and Drawers | Flush Mounted (5 Series)



NEW Locking Storage Doors Keep your BBQ tools and supplies secure with new Fire Magic storage doors equipped with lock and key.



Model Shown: 53920KSC-L

Vert. Single Access Doors

Model #	Hinge	Cut-out
53920KSC-R	Right	21"h x 14½"w
53920KSC-L	Left	21"h x 14½"w
53924KSC-R	Right	25"h x 17½"w
53924KSC-L	Left	25"h x 17½"w

Horiz. Single Access Doors

Moael#	HINGE	Cut-out
53914KSC-R	Right	15"h x 20½"w
53914KSC-L	Left	15"h x 20½"w
53917KSC-R	Right	18"h x 24½"w
53917KSC-L	Left	18"h x 24½"w



Model Shown: 53930KSC

Dbl. Access Doors

Model #	Cut-out
53934KSC	15"h x 30"w
53930KSC	21"h x 30"w
53938KSC	16"h x 39"w

Vertical Single Access Doors

Model #	Hinge	Cut-out
53920SC-R	Right	21"h x 14½"w
53920SC-L	Left	21"h x 14½"w
53924SC-R	Right	25"h x 17½"w
53924SC-L	Left	25"h x 17½"w



Model Shown: 53920SC-L

Horizontal Single Access Doors

Model #	Hinge	Cut-out
53914SC-R	Right	15"h x 20½"w
53914SC-L	Left	15"h x 20½"w
53917SC-R	Right	18"h x 24½"w
53917SC-L	Left	18"h x 24½"w



Model Shown: 53914SC-R

Double Access Doors

Model #	Cut-out
53934SC	15"h x 30"w
53930SC	21"h x 30"w
53938SC	16"h x 39"w



Model Shown: 53930SC



Large Pantry Door/Drawer Combo 54020S

- Cut-out: 331/2"h x 20"w x 26"d



Medium Pantry Door/Drawer Combo

- Cut-out: 25"h x 17½"w x 26"d

Doors and Drawers | Flush Mounted (5 Series)



Door/Drawer Combo w/ Platter Storage 53816SC

- Cut-out: 18½"h x 36½"w x 26"d



Door/Drawer Combo 53810SC

- Cut-out: 181/2"h x 30"w x 26"d



Double Doors w/ Dual Drawers 53930SC-22

- Cut-out: 21"h x 30½"w x 20½"d



Double Doors w/ Tank Tray & Dual Drawers

53930SC-12 (w/o Louvers shown) **53930SC-12T** (w/ Louvers)

- Cut-out: 21"h x 30½"w x 20½"d



Electric Warming Drawer 53830-SW

- Cut-out: 141/2"h x 321/4"w x 22"d

- Buffet Warming Accessory available for this unit;

Model #: 23830-SW-CD



Large Utility Drawer 53830SC

- Cut-out: 14%"h x 324"w x 22"d

- Includes Utensil Bin



Single Door w/ Dual Drawers 53820SC-R (-L)

- Cut-out: 21"h x 14½"w x 20½"d



Door w/ Tank Tray & Louvers 53820SC-TL (-TR)

- Cut-out: 21"h x 141/2"w x 201/2"d



Utensil Bin (Included with Triple, Double, and Single Drawers)

Single Drawer 53801SC

- Cut-out: 5¼"h x 14½"w x 20½"d

Includes Utensil Bin



Includes Utensil Bin

53802SC

Double Drawer

- Cut-out: 16"h x 141/2"w x 201/2"d

Utensil Bin (Included with Triple, Double, and Single Drawers)



Triple Drawer 53803SC

- Cut-out: 26¼"h x 14½"w x 20½"d

- Includes Utensil Bin



Trash Cabinet 53820TSC

- Cut-out: 21"h x 14%"w x 19%"d

• Includes two 3.25 gallon trash bins (1 black, 1 blue).

SELECT

Doors & Drawers (3 Series)



These 304 stainless steel doors and drawers feature outside mounting, double wall and square edge construction, a slim tubular stainless steel handle, and heavy-duty magnetic latch. A continuous rain guard protects from water getting into your custom enclosure. Available in a large variety of door and drawer configurations and styles.

Doors and Drawers | Select (3 Series)

Vertical Single Access Doors

Model #	Hinge	Cut-out
33920-SR	Right	21"h x 14½"w
33920-SL	Left	21"h x 14½"w
33924-SR	Right	25"h x 17½"w
33924-SL	Left	25"h x 17½"w



Model Shown: 33920-SR



Model Shown: 33924-SR

Horizontal Single Access Doors

	-	
Model #	Hinge	Cut-out
33914-SR	Right	15"h x 20½"w
33914-SL	Left	15"h x 20½"w
33917-SR	Right	18"h x 24½"w
33917-SL	Left	18"h x 24½"w



Model Shown: 33914-SR



Model Shown: 33917-SR

Double Access Doors

Model #	Cut-out
33930\$	21"h x 30"w
33938\$	16"h x 39"w



Model Shown: 33930\$



Model Shown: 33938\$

Doors and Drawers | Select (3 Series)



Door/Drawer Combo w/ Platter Storage 33816S

- Cut-out: 18½"h x 36½"w x 26"d



Door/Drawer Combo 33810S

Large Utility Drawer

- Includes Utensil Bin

- Cut-out: 13"h x 31"w x 201/2"d

33830-S

- Cut-out: 181/2"h x 30"w x 26"d



Double Doors w/ Dual Drawers

33930S-22

- Cut-out: 21"h x 301/2"w x 201/2"d



Double Doors w/ Tank Tray & Dual Drawers

33930S-12T (w/ Louvers shown) **33930S-12** (w/o Louvers)

- Cut-out: 21"h x 30%"w x 20%"d



Electric Warming Drawer

33830-SW

- Cut-out: 13"h x 31"w x 201/2"d

- Buffet Warming Accessory available for this unit;

Model #: 23830-SW-CD



Single Door w/ Dual Drawers

33820-SR (-SL)

- Cut-out: 21"h x 141/2"w x 201/2"d



Door w/ Tank Tray & Louvers 33820-TSL (-TSR)

- Cut-out: 21"h x 141/2"w x 201/2"d



Single Access Door w/ Louvers 33920-1-SL (-SR)

- Cut-out: 21"h x 141/2"w



Single Drawer 33801

- Cut-out: 5¼"h x 14½"w x 20½"d

Includes Utensil Bin



Utensil Bin (Included with Triple, Double,

and Single Drawers)



Double Drawer

33802

- Cut-out: 16"h x 141/2"w x 201/2"d

Includes Utensil Bin



- Cut-out: 26¼"h x 14½"w x 20½"d

Includes Utensil Bin

LEGACY

Doors & Drawers (2 Series)



Outside mounted with angled edges, the Legacy Doors and Drawers are made of 304 stainless steel and feature a slam latch for secure closure.

The Legacy doors and drawers are the most economical for builders and homeowners alike.

Doors and Drawers | Legacy (2 Series)



Model Shown: 23912-S

Horizontal Single Access Doors

Model #	Hinge	Cut-out
23912-\$	Reversible	12½"h x 18½"w
23914-S	Reversible	14½"h x 20½"w
23917-\$	Reversible	17½"h x 24½"w



Model Shown: 23920-S

Vertical Single Access Doors

Model #	Hinge	Cut-out
23918-\$	Reversible	18½"h x 12½"w
23920-S	Reversible	20½"h x 14½"w
23924-S	Reversible	24½"h x 17½"w
23920-1-S*		20½"h x 14½"w

^{*} Door includes louvers



Door w/ Tank Tray & Louvers

23920-1T-S

- Cut-out: 20½"h x 14½"w x 20½"d



Double Access Doors

23930-S

- Cut-out: 20½"h x 30"w



Louvered Stainless Steel Venting Panel 5510-01

- Cut-out: 5"h x 12%"w

- Overall Panel Size: 6"h x 14"w

FIRE MAGIC® OUTDOOR GAS GRILL AND ACCESSORY WARRANTY HIGHLIGHTS*

Crafted with pride in the USA and constructed entirely of 304 stainless steel, Fire Magic[®] has been manufacturing the finest outdoor grills and accessories you can buy for over 80 years. Our warranty coverage reflects the quality materials and craftsmanship found in all Fire Magic[®] grills.

When investing in a grill, consider the assurance provided by the Fire Magic® warranty:

- Fire Magic® pays for first two years warranty labor allowance
- Fire Magic® pays for shipping warrantied replacement parts
- Fire Magic® pays for shipping warrantied defective parts back to the factory
- Fire Magic's® qualified technical service representatives are available 10 hours a day, 5 days a week to assist with questions, installation, and service

You will find the Fire Magic® warranty to be the best and most comprehensive in the industry.

LIFETIME WARRANTY

Cast stainless steel burners, Choice stainless steel u-shaped burners, Diamond Sear and rod stainless steel cooking grids, and stainless steel housings.

FIFTEEN (15) YEAR WARRANTY

Brass valves, inner liners, manifold assemblies, porcelain housings (including ovens and barbecue faces), and backburner assemblies (except ignition parts).

TEN (10) YEAR WARRANTY

Electric grills, including stainless steel cooking grids and housings. Built-In Griddles (except ignition system) are warranted for ten years.

FIVE (5) YEAR WARRANTY

Flavor grids, infrared burners in the grill, Charcoal stainless steel grills and Smokers (except for the charcoal pan, charcoal grid, wood pellet screen, thermometer and ash tray; which are warranted for one (1) year).

THREE (3) YEAR WARRANTY

Side burners and all other Fire Magic® grill components (except ignition and electronic parts).

ONE (1) YEAR WARRANTY

Ignition systems (except batteries), electronic components (including lights & thermometers) and grill accessories.

This warranty applies to the original purchaser with proof of purchase and to single family residential use only. For additional information regarding this warranty, or to place a warranty claim contact your authorized Fire Magic® dealer.

All cut-out dimensions, images and diagrams are for reference purposes only. Fire Magic® reserves the right to change the information contained in this catalog without notice. Please refer to your instruction manual for the most up to date information specific to your product.

^{*}See full warranty for complete details.



FIREMAGIC BUILT WITH PASSION. OWNED WITH PRIDE.

14724 East Proctor Ave., City of Industry, CA 91746 www.firemagicgrills.com





